البنك التجاري للخدمات المالية (ذ.م.م.) ص.ب ٣٢٣٢، الدوحة، قطر هاتف: ٦٦٥٥ و٤٤٤ ع٧٠+ فاكس: ٨٧٥١ ع٤٤٤ ع٧٠+



April 18, 2022

#### **GLOBAL MARKETS**

| Indices                 | Closing_ | Cha     | nge   | Perforn | nance   |
|-------------------------|----------|---------|-------|---------|---------|
| muices                  | Level    | Value   | (%)   | MTD (%) | YTD (%) |
| Global                  |          |         |       |         |         |
| S&P 500                 | 4,392.6  | NA      | NA    | (3.0)   | (7.8)   |
| Dow Jones Ind. Average  | 34,451.2 | NA      | NA    | (0.7)   | (5.2)   |
| Nasdaq 100              | 13,893.2 | NA      | NA    | (6.4)   | (14.9)  |
| FTSE 100                | 7,616.4  | NA      | NA    | 1.3     | 3.1     |
| DAX 30                  | 14,163.9 | NA      | NA    | (1.7)   | (10.8)  |
| CAC 40                  | 6,589.4  | 47.2    | 0.7   | (1.1)   | (7.9)   |
| BIST 100                | 2,494.4  | 19.0    | 0.8   | 11.7    | 34.3    |
| Nikkei                  | 27,093.2 | (78.8)  | (0.3) | (2.6)   | (5.9)   |
| Hang Seng               | 21,518.1 | NA      | NA    | (2.2)   | (8.0)   |
| Shanghai Composite      | 3,211.2  | (14.4)  | (0.4) | (1.3)   | (11.8)  |
| BSE Sensex              | 58,338.9 | (237.4) | (0.4) | (0.4)   | 0.1     |
| GCC                     |          |         |       |         |         |
| QE Index                | 13.995.3 | (129.8) | (0.9) | 4.4     | 21.5    |
| Saudi Arabia (TASI)     | 13,682.4 | 61.3    | 0.5   | 4.1     | 20.7    |
| UAE (ADX)               | 9,970.1  | NA      | NA    | 0.2     | 17.5    |
| UAE (DFM)               | 3,601.7  | NA      | NA    | 2.1     | 12.7    |
| Kuwait (KSE)            | 8,312.6  | 41.2    | 0.5   | 2.0     | 18.0    |
| Oman (MSM)              | 4,258.5  | 19.2    | 0.5   | 1.3     | 3.1     |
| Bahrain (BAX)           | 2,101.5  | 0.9     | 0.0   | 1.3     | 16.9    |
| MSCI GCC                | 894.1    | 0.0     | 0.0   | 2.9     | 20.9    |
| Dow Jones Islamic       | 5,633.8  | (6.3)   | (0.1) | (4.1)   | (12.7)  |
| Commodity               |          |         |       |         |         |
| Brent (USD/bbl)         | 112.8    | 1.1     | 0.9   | 4.5     | 45.0    |
| WTI (USD/bbl)           | 107.9    | 0.9     | 0.9   | 7.6     | 43.4    |
| Natural Gas (USD/mmBTU) | 7.5      | 0.2     | 3.0   | 33.3    | 101.6   |
| Gold Spot (USD/t oz.)   | 1,985.0  | 14.1    | 0.7   | 1.8     | 8.6     |
| Copper (USD/lb)         | 4.8      | 0.0     | 0.7   | 0.1     | 6.6     |

### **QATAR MARKET OVERVIEW**

| GCC Fundamentals    | P/E<br>(x) | P/B<br>(x) | Dividend<br>Yield (%) | Value Traded<br>(USD mn) |
|---------------------|------------|------------|-----------------------|--------------------------|
| Qatar All Share     | 17.5       | 1.7        | 3.2                   | 83.4                     |
| DSM 20              | 17.5       | 1.8        | 3.2                   | 71.7                     |
| Saudi Arabia (TASI) | 23.4       | 3.0        | 2.1                   | 5.3                      |
| UAE (ADX)           | 24.1       | 2.7        | 1.9                   | 359.4                    |
| UAE (DFM)           | 13.1       | 1.1        | 0.0                   | 4.7                      |
| Kuwait (KSE)        | 14.4       | 1.8        | 2.4                   | 24.4                     |
| Oman (MSM)          | 11.2       | 0.8        | 5.0                   | 0.0                      |
| Bahrain (BAX)       | 9.3        | 1.1        | 3.8                   | 0.8                      |

| Source: | Refinitiv | EIKON |
|---------|-----------|-------|
| Qatar   | Trading   | Activ |

| Qatar Trading Activity | Close | 1D Ch | ange  | Perforr    | nance   | Vol.    | P/E  |
|------------------------|-------|-------|-------|------------|---------|---------|------|
|                        | Price | Value | (%)   | YTD<br>(%) | YoY (%) | ('000)  | TTM  |
| Top Gainers            |       |       |       |            |         |         |      |
| QA GEN INS REI         | 2.0   | 0.1   | 5.2   | 0.0        | (18.2)  | 50.0    | 18.7 |
| QA INTL IS BK          | 12.3  | 0.3   | 2.2   | 33.4       | 33.3    | 655.5   | 20.8 |
| QA NAT CEMENT          | 5.2   | 0.1   | 1.3   | 1.9        | 4.0     | 598.4   | 15.1 |
| WIDAM FOOD CO          | 3.2   | 0.0   | 1.3   | (10.7)     | (42.6)  | 54.3    | NA   |
| AAMAL HOLDING          | 1.2   | 0.0   | 0.9   | 11.5       | 26.6    | 1,536.1 | 25.0 |
| Top Losers             |       |       |       |            |         |         |      |
| QLM LIFE               | 5.3   | (0.2) | (3.2) | 4.9        | 4.9     | 2.5     | 17.6 |
| QA ISLAMIC BK          | 24.3  | (0.6) | (2.5) | 32.5       | 33.4    | 787.2   | 16.6 |
| OOREDOO QSC            | 7.1   | (0.2) | (2.3) | 1.3        | (0.1)   | 597.2   | NA   |
| QNB                    | 23.9  | (0.5) | (2.1) | 18.2       | 33.4    | 1,097.9 | 17.6 |
| MASRAF AL RAYA         | 5.6   | (0.1) | (2.0) | 19.8       | 22.7    | 5,272.0 | 24.3 |

Source: Refinitiv Eikon; Note: Prices are in local currency.

### **MARKET COMMENTARY**

US and UK stock markets was closed on Friday in observance of the Good Friday holiday.

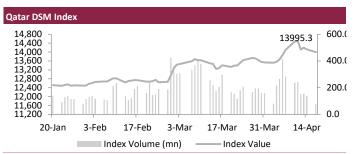
In Aisa, Japan's Nikkei ended 0.3% lower on Friday, dragged down by heavyweight technology stocks which tracked overnight weakness on Wall Street, but losses were limited as investors bought back stocks at a dent ahead of the overseas long weekend.

China stocks fell on Friday, led by tech and automobile shares, after the central bank kept its policy rates unchanged, even as the economy grapples with its worst COVID outbreak in two years. The Shanghai Composite Index lost 0.5%. The Hong Kong market was closed for a holiday.

Saudi Arabia's benchmark index gained 0.5% on Sunday, rising for a ninth session in ten, led by a 3.6% jump in Islamic lender Al Rajhi Bank. Also, ratings agency Fitch revised its outlook on Saudi Arabia to "positive" from "stable" on Thursday, citing improvements in the country's sovereign balance sheet given higher oil revenues. No trading happened in Dubai and Abu Dhabi stock markets as the exchange remained closed.

## Qatar

The Qatari benchmark index fell 0.9% on Sunday. Qatar General Insurance & Reinsurance (+5.2%) and Qatar International Islamic Bank (+2.2%) were the top gainers of the day. Out of the 46 traded stocks, 11 advanced, 31 declined and 4 remained unchanged. Total traded volume in the market was lower than in the previous trading session. The Industrials index advanced 0.5% and Transportation index increased by 0.4% while Banks & Financial Services and Telecoms indices lower by 1.8% each.



Source: Refinitiv Eikon

| QE Sector Indices          | Closing Level | 1D Change (%) |
|----------------------------|---------------|---------------|
| Banks & Financial Services | 6,084.7       | (1.8)         |
| Consumer Goods & Services  | 8,843.2       | (0.4)         |
| Industrials                | 5,344.9       | 0.5           |
| Insurance                  | 2,685.5       | 0.3           |
| Real Estate                | 1,886.6       | (1.1)         |
| Telecoms                   | 1,101.5       | (1.8)         |
| Transportation             | 3,958.0       | 0.4           |

| ource negiment emon   |         |          |
|-----------------------|---------|----------|
| Qatar Trading Summary | Buy (%) | Sell (%) |
| Qatari Individuals    | 50.4    | 52.2     |
| Qatari Institutions   | 26.7    | 29.2     |
| Qatari – Total        | 77.1    | 81.4     |
| Foreign Individuals   | 15.8    | 15.4     |
| Foreign Institutions  | 7.1     | 3.2      |
| Foreign – Total       | 22.9    | 18.6     |

Source: Qatar Exchange

Tel: +974 4449 5522 Fax: +974 444 19578 **البنك التجاري للخدمات المالية (ذ.م.م.)** ص.ب ٢٣٣٣، الدوحة، قطر هاتف: ٩٧٢٢ ع٩٧٤ + فاكس: ٩٧٧٨ ع٩٤٤ ع٩٧٨+



April 18, 2022

## **GLOBAL NEWS**

- Billionaire entrepreneur Elon Musk aimed Twitter Inc with a USD 43bn cash takeover offer, with the Tesla CEO saying the social media giant needs to be taken private to grow and become a platform for free speech. (Source: Reuters)
- The average interest rate on the most popular US home loan rose to more than 5% last week, the highest level since November 2018, and homebuyers hurried to make purchases before costs rise further, the latest weekly survey from the MBA showed. (Source: Reuters)
- Italy's Benetton family and US investment fund Blackstone have proposed a EUR 58bn (USD 63bn) buyout offer for Atlantia, to take it private and stave off rival interest for the airport and motorway operator. (Source: Reuters)
- Mercedes-Benz aims to produce electric cars consuming as little as 10 kw hours of energy per 100 km (62 miles), its CTO said, a third more efficient than the current average for electric cars. (Source: Reuters)
- Japan's industry ministry said it aims to ensure the procurement of rare gases necessary for chip production, as supply from major exporter Ukraine may be disrupted by Russian's invasion and the chip supply crunch remains a major issue. (Source: Mainichi)
- Toyota Motor Corp plans to launch a sport utility vehicle version of its Crown sedan for Japan, China and North America, revamping a car that has been a showpiece of Japan's market for nearly seven decades. (Source: Reuters)
- China's explicit call to cut the amount of cash banks set aside as reserves and boost lending has reinforced expectations for imminent policy easing, but economists say any credit loosening may not be enough to beat back the prospect of a deep economic downtrend. (Source: Reuters)
- FDI flows into China rose by 25.6% to CNY 379.87bn (USD 59.66bn) YoY during Q1-22, data from the Ministry of Commerce showed. (Source: China Daily)
- Residential property sales in Turkey maintained their upward trend to clinch their best March ever, data showed Friday, also propelled by the pace of interest from foreign buyers. (Source: Daily Sabah)

# **GCC NEWS**

- ► The MENA startups continue to attract global investors with the region raising USD 864mn in venture funding in Q1-22, registering 33% growth over the previous quarter, the latest MAGNiTT report showed. (Source: Arab News)
- The UAE's real estate company Emaar Properties' hospitality and leisure business also known as Emaar Hospitality Group is set to launch Palace Beach Resort Fujairah in Q2-22, Trade Arabia reported. (Source: Arab News)
- Around 1,988 real estate transactions with an accumulated worth of AED 7.8bn (USD 2.12bn), have been conducted in Dubai in the week ending on April 15, 2022, WAM reported. (Source: Arab News)
- Binance Holdings will offer its products to top institutions and accredited investors in the first phase of its operation in Dubai, the regional head of MENA, Richard Teng, told Arab News. (Source: Arab News)
- Tata Power has agreed to sell some stakes in its renewable business to a consortium led by BlackRock Real Assets, which also includes Abu Dhabi-based Mubadala Investment Company. (Source: Arab News)
- Abu Dhabi-based Masdar has signed an MoU with the Kyrgyz Republic's Ministry of Energy to explore the development of renewable energy opportunities in the Central Asian nation and support its clean-energy objectives. (Source: Trade Arabia)

- Saudi Arabia will continue blocking call facilities on apps that do not comply with regulatory and safety protocols in the country, according to Abdullah Al-Swaha, Minister of Communications and Information Technology. (Source: Arab News)
- Saudi supermarket chain Tamimi Markets formed a joint venture with Japan's Mitsui & Co. and Italian agricultural technology provider Zero SRL to develop the Kingdom's first smart farms. (Source: Arab News)
- Despite the prospects of rapid expansion over the next 12 to 24 months risks to the stability of the KSA banking system will remain contained, S&P Global Ratings have said. (Source: Trade Arabia)
- A boom year for Saudi oil giant Aramco pushed the collective profits of GCC-listed firms to a record high of USD 197bn in 2021. The aggregate profits of companies listed in Saudi Arabia, Abu Dhabi, Dubai, Qatar, Kuwait, Bahrain, and Oman stood at USD 93.1bn in 2020. (Source: Arab News)
- Saudi Arabia's King Khalid International Airport in Riyadh scored highest with 82% compliance to operational standards in March, the latest data from the Saudi General Authority of Civil Aviation showed. (Source: Arab News)
- Saudi-listed Yansab reported a 33% drop in profits during Q1-22 due to higher costs. Half-owned by chemical giant Saudi Basic Industries Corp, Yansab recorded profits of SAR 283mn (USD 76mn), compared to SAR 420mn a year earlier. (Source: Arab News)
- Alujain Holding Corp. said it will increase its ownership in subsidiary National Petrochemical Industrial Co. as it mulls a merger. Investment firm, involved in Kingdom's major petrochemical and mining projects, currently holds a 75% stake in NATPET. (Source: Arab News)
- Middle East mobility company ekar has launched a contactless peerto-peer car-sharing service in Saudi Arabia, reported Gulf Business. (Source: Arab News)
- Oman has developed a policy of switching to alternative energy as part of Oman's Vision 2040 to reach an average of 39% of the total energy supplied by 2040. Al Shawamikh Oil Services signed an MoU with Asyad Dry Dock to develop renewable energy delivery initiatives in dry dock services in Duqm. (Source: Times of Oman)
- ▶ The total number of projects in the cities affiliated with Madalyn registered a growth of 3.4%, bringing the total number of projects to 2,255. (Source: Oman Daily Observer)
- Batelco has signed an agreement to collaborate on next-generation 5G technologies and innovations in line with Bahrain's digital economy vision. (Source: Trade Arabia)
- The Central Bank of Kuwait said it provided the local banks with new banknotes of various grades to meet the needs of citizens and residents in the run-up to Eid Al-Fitr. (Source: Arab Times)

#### **QATAR NEWS**

- Qatar's economy is expected to grow significantly higher this year compared to last year. The real GDP is likely to grow by 4.9% in 2022, according to a World Bank report. (Source: The Peninsula)
- According to the Ministry of Justice data, Qatar's real estate transactions during the first three months of the current year reached QR4.9bn. (Source: The Peninsula)
- Intertec Group has joined hands with Zepp Health as the sole distributor for Amazfit in Qatar with an eye to strengthening the branding position through its sales force efficiency and strategic market development. (Source: The Peninsula)
- QNB in partnership with Visa, revealed the first prepaid card designed exclusively with La'eeb, the official mascot for FIFA World Cup Qatar 2022, to be the first Bank in Qatar to be using the mascot on its cards. (Source: The Peninsula)

Fax: +974 444 19578

البنك التجاري للخدمات المالية (ذ.م.م.) ص.ب ٢٣٧٣، الدوحة، قطر هاتف: ٩٥٥٢ ع٩٧٤+ فاكس: ٩٧٧٨ ع٩٧٤ ع٩٧٨+



April 18, 2022

## **FX RATES**

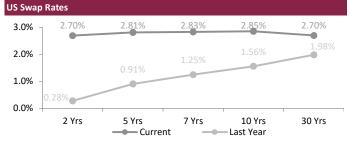
| Currencies | Value    | Currencies | Valu  |
|------------|----------|------------|-------|
| EUR/USD    | 1.0836   | USD/QAR    | 3.640 |
| USD/JPY    | 126.3500 | EUR/QAR    | 3.944 |
| GBP/USD    | 1.3088   | JPY/QAR    | 0.028 |
| USD/CHF    | 0.9425   | GBP/QAR    | 4.764 |
| USD/CAD    | 1.2611   | CHF/QAR    | 3.862 |
| AUD/USD    | 0.7397   | CAD/QAR    | 2.886 |
| NZD/USD    | 0.6768   | AUD/QAR    | 2.692 |
| USD/INR    | 75.8054  | INR/QAR    | 0.048 |
| USD/TRY    | 14.6280  | TRY/QAR    | 0.248 |
| USD/ZAR    | 14.6076  | ZAR/QAR    | 0.249 |
| USD/BRL    | 4.6965   | BRL/QAR    | 0.775 |
|            |          |            |       |

Source: Refinitiv Eikon

## **INTERBANK OFFERING & US SWAP RATES**

| Duration | Overnight | 1 Week | 1 Month | 3 Month | 1 Year |
|----------|-----------|--------|---------|---------|--------|
| LIBOR    | 0.32      | 0.08   | 0.59    | 1.06    | 2.22   |
| EURIBOR  | (0.65)    | (0.56) | (0.55)  | (0.45)  | 0.00   |
| QAIBOR   | 0.45      | 0.50   | 1.00    | 1.15    | 1.35   |
| SAIBOR   | 0.92      | 0.92   | 1.37    | 2.39    | 2.79   |
| EIBOR    | 0.40      | 0.42   | 0.65    | 1.12    | 2.36   |
| BMIBOR   | 1.03      | 1.27   | 1.77    | 1.91    | 2.88   |
| KIBOR    | 0.69      | 1.06   | 1.44    | 1.69    | 2.25   |

Source: Refinitiv Eikon



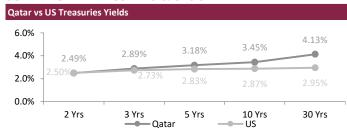
Source: Refinitiv Eikon

# FX Commentary

The USD rose to a two-decade peak against the JPY and kept close to a two-year high to the EUR on Friday, as more hawkish comments from Federal Reserve officials reinforced expectations for faster US policy tightening. The US Dollar index rose 0.4% at 100.30.

The EUR/USD slipped 0.2% to 1.0806, heading back toward the overnight low of 1.0785, a level unseen since April 2020. The GBP/USD traded down 0.1% to 1.3058. The USD/JPY traded up 0.4% at 126.35. The USD/CNY traded up 0.04% at 6.3678. The USD/CAD traded 0.1% higher at 1.2611. The risk-sensitive AUD/USD went down 0.3% at 0.7397. The NZD/USD traded down 0.3% at 0.6768.

### **SOVEREIGN YIELD CURVES & CDS SPREAD**



Source: Refinitiv Eikon, Investing.com

| 5 Years CDS | Spread   | 6M Change |
|-------------|----------|-----------|
| US          | 15.0     | 1.6       |
| UK          | 13.0     | 2.1       |
| Germany     | 14.0     | 4.4       |
| France      | 26.0     | 5.1       |
| Italy       | 100.0    | 27.8      |
| Greece      | 118.3    | 43.8      |
| Russia      | 12,943.2 | 12,858.0  |
| Japan       | 18.2     | (1.3)     |

| 5 Years CDS  | Spread 6N | 1 Change |
|--------------|-----------|----------|
| Turkey       | 583.3     | 137.2    |
| Brazil       | 216.2     | 13.9     |
| Egypt        | 593.9     | 235.1    |
| Abu Dhabi    | 46.9      | 2.3      |
| Bahrain      | 293.1     | 58.4     |
| Dubai        | 98.0      | 1.4      |
| Qatar        | 51.2      | 6.1      |
| Saudi Arabia | 51.1      | (5.9)    |

Source: Refinitiv Eikon, worldgovernmentbonds.com

## **ECONOMIC CALENDAR**

|       | 0,      | 7 11 1                     |        |         |         |
|-------|---------|----------------------------|--------|---------|---------|
| Time  | Country | Event                      | Period | Survey  | Prior   |
| 18:00 | US      | Housing Starts Number      | Mar    | 1.750mn | 1.769mn |
| 19:30 | US      | NAHB Housing Market Indx   | Apr    | 77      | 79      |
| 18:00 | US      | Building Permits: Number   | Mar    | 1.830mn | 1.865mn |
| 07:30 | Japan   | Industrial O/P Rev MM SA   | Feb    | NA      | 0.1%    |
| 07:30 | Japan   | Capacity Utilization MM SA | Feb    | NA      | -3.2%   |

Source: Refinitiv Eikon

البنك التجاري للخدمات المالية (ذ.م.م.) ص.ب ٢٣٣٣، الدوحة، قطر هاتف: ٩٧١٢ ع٩٧٤ ع٩٧٠ فاكس: ٩٧٧٨ ع٩٧٤ ع٩٧٨



April 18, 2022

# QSE MAIN FINANCIAL INDICATORS (as on 21th March 2022)

| CON 18   C  | Company                   | Dividend Yield | P/B Ratio | P/E Ratio | EPS  | BV/Share | Stock Price | Company                    |
|---|---------------------------|----------------|-----------|-----------|------|----------|-------------|----------------------------|
| المودة العلمة العلم المودة ا  |                           | (%)            |           | (x)       | (QR) |          |             | ,                          |
| الدول المهادية المها | •                         |                |           |           |      |          |             | QNB                        |
| المراقع العلم الع | •                         |                |           |           |      |          |             | المصرف                     |
| Ahil Bank   | · ·                       |                |           |           |      |          |             | التجاري                    |
| Intl. Islamic Bank  |                           |                |           |           |      |          |             |                            |
| Rayan NA  |                           |                |           |           |      |          |             | الاهلي                     |
| Catar First Sank (QFC)  |                           |                |           |           |      |          |             | الدولي<br>المان            |
| National Leasing  | •                         |                |           |           |      |          |             | الريان                     |
| Dala  | , ,                       |                |           |           |      |          |             | الاجارة                    |
| Qatar Oman   0.0   0.9   54.9   0.0   0.9   0   | •                         |                |           |           |      |          |             | الرجاره<br>دلالة           |
| Imma  |                           |                |           |           |      |          |             |                            |
| المرابق العالم المرابق العالم المرابق العالم المرابق المرابق العالم المرابق ا | ·                         |                |           |           |      |          |             | انماء                      |
| كِمَا المِلْ المُلِيِّ المُلِيِّ المِلْ المُلِيِّ المُلِيِّ المِلْ المِلْلِيْلِيْلِيْلِيْلِيْلِيْلِيْلِيْلِيْل  |                           |                |           |           |      |          | 0.2         |                            |
| Data German Co. Med   0.0   8.5   (H) (e)   0.0   0.3   2.4   1.4   |                           |                |           |           |      |          | 17.0        | زاد                        |
| Salam International   | · ·                       |                |           |           |      |          |             | الطبية                     |
| Baladna   3.6   1.2   20.7   0.1   1.2   1.5    | ·                         |                |           |           |      |          |             | السلام                     |
| Medicare   3.9   2.0   2.5   0.3   3.7   7.2   1.4  |                           |                |           |           |      |          |             | بلدنا                      |
| ر المودد المعادل الم  |                           |                |           |           |      |          |             | الرعاية                    |
| اللوفية المساعة المساعة العالمة المساعة العالمة المساعة العالمة المساعة العالمة المساعة العالمة المساعة العالمة المساعة المسا |                           |                |           |           |      |          |             | السينما                    |
| ا المعادلة  |                           |                |           |           |      |          |             | -<br>قطر للوقود            |
| Mannai Corp.         0.1         1.7         13.6         0.6         4.8         8.2         19.2         Agd         2.8         2.9         2.0         2.6         0.3         3.3         1.1         0.2         2.0         0.3         3.3         3.3         2.1         16.2         0.2         1.1         2.4         2.4         2.4         2.4         2.4         2.4         2.4         2.4         2.4         2.4         2.4         2.4         2.4         2.4         2.4         2.5         3.3         3.3         3.3         3.3         3.3         3.3         3.3         2.1         16.2         0.2         1.1         2.4         2.5         3.3         Attractional Regular         3.2         3.0         1.5         1.3         6.5         1.9.4         2.2         1.3         1.4         1.3         1.5         1.3         1.5         2.2         3.0         1.4         1.4         2.8         2.2         3.0         1.4         1.4         2.8         2.2         3.4         1.0         1.0         2.4         2.5         3.3         1.0         1.1         4.5         2.2         3.0         3.1         3.1         3.1         3.1   |                           |                |           |           |      |          |             | ودام                       |
| Al Meera  |                           |                |           |           |      |          |             | مجمع المناعي               |
| QAMCO         3.3         2.1         16.2         0.2         1.1         2.4         لي كي المل Manf. Co.         3.7         0.9         11.1         0.3         3.6         3.3         3.3         4.1         1.2.4         1.2.4         1.2.4         1.2.4         1.2.4         1.2.4         1.2.4         1.2.4         1.2.4         1.2.4         1.2.4         1.2.5         1.3         1.3         6.5         1.9.4         1.2.4         1.2.5         1.3         1.0.7         1.8.2         2.5         1.3         1.0.7         1.8.2         2.5         1.3         1.0.7         1.8.2         2.5         1.3         1.0.7         1.8.2         2.5         1.3         1.0.7         1.8.2         2.5         1.3         1.0.7         1.8.2         4.2.5         1.3         1.0.7         1.8.2         4.2.5         1.2.4         4.2.5         1.3         1.0.7         1.8.2         4.2.5         1.2.4         4.2.5         1.2.4         4.2.5         1.2.4         1.3         1.0         1.2.4         1.3         1.0         1.2.4         1.3         1.0         1.2.4         1.3         1.2.4         1.2.4         1.2.4         1.2.4         1.2.4         1.2.4         1.2.4         1.2.4 <td>·</td> <td>4.7</td> <td>2.5</td> <td></td> <td>1.0</td> <td>7.7</td> <td></td> <td>الميرة</td>   | ·                         | 4.7            | 2.5       |           | 1.0  | 7.7      |             | الميرة                     |
| الماد المعادل | Consumer Goods & Services | 3.0            | 2.0       | 22.6      | 0.3  | 3.3      |             | الخدمات والسلع الاستهلاكية |
| National Cement Co.   | QAMCO                     | 3.3            | 2.1       | 16.2      | 0.2  | 1.1      | 2.4         | قامكو                      |
| المائدانة Qatar 5.2 3.0 14.5 1.3 6.5 19.4 المائدانة المائدانة والمعادلة المائدانة Qatar 1.0 1.0 16.9 0.1 2.4 2.5 19.4 المائدانة الاسلامية المعادلة الاسلامية المعادلة المعادل | Ind. Manf. Co.            | 3.7            | 0.9       | 11.1      | 0.3  | 3.6      | 3.3         | التحويلية                  |
| The Investors 4.0 1.0 16.9 0.1 2.4 2.5 استئيرين والعواقية العجاد (الله الإله  | National Cement Co.       | 0.0            | 1.1       | 15.2      | 0.3  | 4.7      | 5.2         | الاسمنت                    |
| Electricity & Water         4.4         1.7         13.6         1.3         10.7         18.2         Title of the state of t   | Industries Qatar          | 5.2            | 3.0       | 14.5      | 1.3  | 6.5      | 19.4        | صناعات قطر                 |
| Aamal 4.0 1.0 26.0 0.0 1.2 1.3 كال الملاحثة المعالمة الم | The Investors             | 4.0            | 1.0       | 16.9      | 0.1  | 2.4      | 2.5         | المستثمرين                 |
| Gulf International         0.0         1.1         65.2         0.0         1.8         1.9         Mesaieed           Mesaieed         3.9         2.1         19.0         0.1         1.4         2.8         1.9           Investment Holding         0.0         2.3         92.4         0.0         1.0         2.4         2.8           Industrials         4.5         2.2         15.8         0.4         2.6         1.0         2.0         1.0         2.4         2.5         1.0         2.0         1.0         2.4         2.5         1.0         2.0         2.0         2.0         2.0         3.4         2.5         9.0         2.0         2.0         3.4         2.5         9.0         2.0         2.0         2.0         3.4         2.5         9.0         2.0         2.0         2.0         2.0         2.0         2.0         2.0         2.0         2.0         2.0         2.0         2.0         2.0         2.0         3.0         3.6         3.0         3.1         8.0         4.0         3.0         3.0         3.0         3.0         3.0         3.0         3.0         3.0         3.0         3.0         3.0         3.0         3.  | Electricity & Water       | 4.4            | 1.7       | 13.6      | 1.3  | 10.7     | 18.2        | كهرباء وماء                |
| Mesaieed     3.9     2.1     19.0     0.1     1.4     2.8     يعيد Investment Holding       Investment Holding     0.0     2.3     92.4     0.0     1.0     2.4     2.4       Industrials     4.5     2.2     15.8     0.4     2.6       Qatar Insurance     0.0     0.7     13.0     0.2     3.4     2.5       Doha Insurance     0.0     0.8     12.7     0.1     2.4     1.9     3.6       QLM     4.1     3.1     17.8     0.3     1.8     5.4     1.9       QLM     4.1     3.1     17.8     0.3     1.8     5.4     1.9       Illed Michaeles   Takaful     1.3     1.8     24.2     0.2     2.1     3.8     5.4       Illamic Insurance     4.5     29.4     16.5     0.5     0.3     8.8     8.8       Islamic Insurance     4.5     29.4     16.5     0.5     0.3     8.8     8.8       Insurance     1.0     0.8     14.5     0.2     3.5     1.5       United Dev. Company     3.6     0.5     16.4     0.1     3.1     1.5     3.5       Ezdan Holding     NA     NA     NA     NA     NA     NA     NA </td <td></td> <td>4.0</td> <td>1.0</td> <td>26.0</td> <td>0.0</td> <td>1.2</td> <td>1.3</td> <td>أعمال</td>  |                           | 4.0            | 1.0       | 26.0      | 0.0  | 1.2      | 1.3         | أعمال                      |
| المعادلة العالم | Gulf International        | 0.0            | 1.1       | 65.2      | 0.0  | 1.8      | 1.9         | الخليج الدولية             |
| Industrials         4.5         2.2         15.8         0.4         2.6           Qatar Insurance         0.0         0.7         13.0         0.2         3.4         2.5         5           Doha Insurance         0.0         0.8         12.7         0.1         2.4         1.9         6           e   | Mesaieed                  | 3.9            | 2.1       | 19.0      | 0.1  | 1.4      | 2.8         | مسيعيد                     |
| Qatar Insurance     0.0     0.7     13.0     0.2     3.4     2.5       Doha Insurance     0.0     0.8     12.7     0.1     2.4     1.9  | Investment Holding        |                |           |           |      |          | 2.4         | استثمار القابضة            |
| Doha Insurance   0.0   0.8   12.7   0.1   2.4   1.9   1.9   1.9   1.9   1.0   |                           |                |           |           |      |          |             | الصناعات                   |
| QLM     4.1     3.1     17.8     0.3     1.8     5.4     إل ال العابضة       General Insurance     0.0     0.3     15.7     0.1     5.9     1.9     1.9       Alkhaleej Takaful     1.3     1.8     24.2     0.2     2.1     3.8     1.8       Islamic Insurance     4.5     29.4     16.5     0.5     0.3     8.8     8.8       Insurance     1.0     0.8     14.5     0.2     3.5     5       United Dev. Company     3.6     0.5     16.4     0.1     3.1     1.5     3.5       Ezdan Holding     NA     NA     NA     NA     NA     NA     NA     1.4     3.5     5       Ezdan Holding     NA     NA     NA     NA     NA     NA     NA     NA     1.4     3.5     5       Ezdan Holding     NA     NA     NA     NA     NA     NA     NA     1.4     3.6     5       Mazaya     3.3     1.1     (M) (س) (س) (M) (س)     (M) (س)     0.9     0.9     3.6     0.0     0.9     0.0     0.0     0.0     0.0     0.0     0.0     0.0     0.0     0.0     0.0     0.0     0.0     0.0   |                           |                |           |           |      |          |             | قطر                        |
| General Insurance     0.0     0.3     15.7     0.1     5.9     1.9     ماد       Alkhaleej Takaful     1.3     1.8     24.2     0.2     2.1     3.8     3.8       Ly Hamilton Insurance     4.5     29.4     16.5     0.5     0.3     8.8     8.8       Insurance     1.0     0.8     14.5     0.2     3.5     0.0     0.0       United Dev. Company     3.6     0.5     16.4     0.1     3.1     1.5     3.5     5.8       Ezdan Holding     NA     1.4     1.1     1.4     1.4     1.1     1.4     1.4     1.1     1.4     1.4     1.1     1.7     1.2     1.1     1.1     1.7     1.2     1.1     1.1     1.7     1.2     1.2     1.2     1.2   |                           |                |           |           |      |          |             | الدوحة                     |
| Alkhaleej Takaful 1.3 1.8 24.2 0.2 2.1 3.8 كليج التكافلي Islamic Insurance 4.5 29.4 16.5 0.5 0.3 8.8 كلامية العنسية المعاملة الم | ·                         |                |           |           |      |          |             | كيو إل إم                  |
| المنافية العالمة المنافية العالمة المنافية العالمة المنافية العالمة ا |                           |                |           |           |      |          |             | العامة                     |
| المنافعة ا  | •                         |                |           |           |      |          |             |                            |
| العندة للتنمية على المنافع العندة الله المنافع العندة الله المنافع العندة الله المنافع العندة المنافع المنافع العندة المنافع العندة المنافع المنافع العندة المنافع المناف  |                           |                |           |           |      |          | 8.8         | الاسلامية                  |
| Barwa 0.0 0.6 12.0 0.3 5.4 3.5 5 5 5 5 5 5 5 5 5 5 5 5 5 5 5 5 5 5  |                           |                |           |           |      |          |             | التأمين                    |
| Ezdan Holding NA NA NA NA NA NA NA 1.4 (القابضة 3.3 (القابضة 3.3 (القابضة 3.3 (القابضة 3.3 (القابضة 3.3 (القابضة 3.3 (القابضة 3.4 (الق | , ,                       |                |           |           |      |          |             | •                          |
| الله المعتملة على الله المعتملة على الله الله الله الله الله الله الله ال   |                           |                |           |           |      |          |             | بروة                       |
| Real Estate     0.4     1.7     47.8     0.0     0.9     قارات       Ooredoo     4.1     1.1     (H) (ρ)     0.0     6.6     7.3     Ooredoo       Vodafone Qatar     3.6     1.5     21.3     0.1     1.1     1.7     1.7       Secondary     4.0     1.2     81.1     0.1     3.5     0.0     1.0     8.5       Catar Navigation     3.6     0.7     13.3     0.6     13.0     8.5     8.5       Gulf warehousing Co     2.4     1.2     11.1     0.4     3.5     4.3     4.3       Nakilat     3.3     1.9     15.0     0.2     1.9     3.7     3.7       Transportation     3.3     1.2     14.1     0.3     3.8  | •                         |                |           |           |      |          |             |                            |
| Ooredoo 4.1 1.1 (H) (م) 0.0 6.6 7.3 Oored Vodafone Qatar 3.6 1.5 21.3 0.1 1.1 1.1 1.7 1.7 الفون قطر 1.5 21.3 0.1 1.1 1.7 1.7 الفون قطر 1.5 21.3 0.1 1.1 1.7 المحالات 1.7 المحالات 1.2 81.1 0.1 3.5 المحالات 1.2 0.4 1.3 0.6 13.0 8.5 المحالات 1.3 0.6 13.0 8.5 المحالات 1.3 0.6 13.0 8.5 المحالات 1.3 0.4 1.2 11.1 0.4 1.5 1.5 1.5 1.5 1.5 1.5 1.5 1.5 1.5 1.5  |                           |                |           |           |      |          | 0.9         | مزایا                      |
| Vodafone Qatar     3.6     1.5     21.3     0.1     1.1     1.7     1.7       Telecoms     4.0     1.2     81.1     0.1     3.5     3.5     1.2       Qatar Navigation     3.6     0.7     13.3     0.6     13.0     8.5     8.5       Gulf warehousing Co     2.4     1.2     11.1     0.4     3.5     4.3     4.3       Nakilat     3.3     1.9     15.0     0.2     1.9     3.7     2.2       Transportation     3.3     1.2     14.1     0.3     3.8  |                           |                |           |           |      |          | 7.2         |                            |
| Telecoms     4.0     1.2     81.1     0.1     3.5       Qatar Navigation     3.6     0.7     13.3     0.6     13.0     8.5       Gulf warehousing Co     2.4     1.2     11.1     0.4     3.5     4.3     4.3       Nakilat     3.3     1.9     15.0     0.2     1.9     3.7     2.7       Transportation     3.3     1.2     14.1     0.3     3.8  |                           |                |           |           |      |          |             |                            |
| Qatar Navigation     3.6     0.7     13.3     0.6     13.0     8.5       Gulf warehousing Co     2.4     1.2     11.1     0.4     3.5     4.3     1.2       Nakilat     3.3     1.9     15.0     0.2     1.9     3.7     2.7       Transportation     3.3     1.2     14.1     0.3     3.8     3.8  |                           |                |           |           |      |          | 1./         |                            |
| Gulf warehousing Co     2.4     1.2     11.1     0.4     3.5     4.3     نال       Nakilat     3.3     1.9     15.0     0.2     1.9     3.7     تا       Transportation     3.3     1.2     14.1     0.3     3.8     نال  |                           |                |           |           |      |          | Q E         | الانصالات<br>الملاحة       |
| Nakilat     3.3     1.9     15.0     0.2     1.9     3.7       Transportation     3.3     1.2     14.1     0.3     3.8  | •                         |                |           |           |      |          |             | مخازن                      |
| تلل Transportation 3.3 1.2 14.1 0.3 3.8   |                           |                |           |           |      |          |             | معارن<br>ناقلات            |
|   |                           |                |           |           |      |          | 3.7         | النقل                      |
|   | Market                    | 2.8            | 2.1       | 18.3      | 0.3  | 2.8      |             | انتقان                     |

Source: Qatar Exchange; Note: The above-mentioned indicators were calculated according to the latest reliable financial data.

## **DISCLAIMER**

It is understood that any opinions expressed by Commercial Bank Financial Services or its affiliates as to the commentary, market information, and future direction of prices of specific securities reflects the views of the individual analyst who issued them, and not necessarily represent the views of Commercial Bank Financial Services or its affiliates in any way. In no event shall CBFS or its affiliates have any liability for any direct or indirect losses incurred in connection with any decision made, action or inaction taken by any party in reliance upon the information provided in this materials or for any delays, inaccuracies, errors in, or omissions of the said information.



Contact: Commercial Bank Financial Services Dealing Room +974 - 44495050 www.cbfin.ga